

Week Beginning: 8.2.21 Class: R Teacher: Miss Riley

Week 6	Monday	Tuesday	Wednesday	Thursday	Friday
	8.2.21	9.2.21	10.2.21	11.2.21	12.2.21
Phonics Learning Goals: I can hear and say the initial sound in a word. I can read simple words.	Warm up Read the word and then clock the correct picture. Pick a Picture https://www.phonicsplay.c o.uk/ Username: jan21 Password: home In the resources section, click Phase 2. Then select the game Pick a Picture.	Warm up How many sounds can you recognise? https://www.phonicsplay. co.uk/ Username: jan21 Password: home In the resources section select the game Flashcards speed trial. FLASH CARDS SPEED TRIAL Good for Guydren recognition Select Phase 2	Wonderful Wednesday	Warm up Watch this video and practice reading the Tricky Words. Tricky Words. https://www.youtube.com/watch?v=e2dx65u59aw	Warm up How many tricky words can you remember? https://www.phonicsplay. co.uk/ Username: jan21 Password: home In the resources section select the game Tricky Words Trucks. TRICKY TRUCKS Good for Practising reading tricky words. Select Phase 2



https://www.youtube.com

/watch?v=CKN76BhTbkg

Week Beginning: 8.2.21 Class: R Teacher: Miss Riley

Introduce today's letter Learn to read words sound Let's sound out some Watch the video and learn words with the 'oo' to read with the 'oo' sound! Sound https://www.youtube.com https://www.youtube.co /watch?v=VQxqTmiDmIQ m/watch?v=ONgqoexO8g Υ Learning goal: I can listen **Learning goal:** I can talk Literacy and to a story and answer about my ideas from a **Communication &** questions. story. Language Superworm Superworm Listen to the story What was your favourite part of the story 'Superworm by Julia Donaldson' yesterday?

Share your ideas with a

grown up and then draw a picture.

Introduce today's letter sound

Watch the video and learn to read with the 'ar' Sound



https://www.youtube.com/watch?v=yVsmYINXU-k

Learn to read words

Let's sound out some words with the 'ar' sound!



https://www.youtube.com/watch?v=ILFON8qBZsE

<u>Learning goal:</u> I am can write labels.

Superworm

Draw a picture of Superworm and describe him to a grown up.

E.g. He is long He is strong



<u>Learning goal:</u> I can assemble and join materials.

Superworm

Using recycled materials can you design a trap to catch the Evil Lizard?
What materials will you need?
How will your trap work?





Week Beginning: 8.2.21 Class: R Teacher: Miss Riley

	In the story, Superworm was a swing, a fishing line and many more things.		Now have a go at writing some labels on your picture.	
	Can you think of three new things Superworm could be? Share your ideas with a grown up.		You could write the sound a word begins with or you could have a go at writing the whole word.	
Handwriting	Practise writing the letter	Practise writing the letter	Practise writing the letter	Practise writing the letter
	<i>D</i>	P	4	J

Mathematics



Phase 5 – Growing 6,7,8

LYEYA

Warm up with one of these counting songs each day!




Numberblocks – Learn to count to 100 https://www.youtube.com/watch?v=8zNlbxfGWho




Numberblocks - Let's all draw the numbers https://www.youtube.com/watch?v=8ii202RoEd8&list=RDQMC81MwnthfK0&start_radio=1



Week Beginning: 8.2.21 Class: R Teacher: Miss Riley







Week Beginning: 8.2.21 Class: R Teacher: Miss Riley

	Session-1-Comparing- Height.pdf	Session-2-Comparing- Length.pdf	Session-4-Measuring- Height.pdf	Session-5-Measuring- Time.pdf
Topic ***	This week we are celebrating Chinese New Year! Watch the videos about a little girl named Abbie and find out how she gets ready for Chinese New Year. SHORTS https://www.bbc.co.uk/cbeebies/watch/chinesenew-year	Fireworks are often seen during Chinese New Year. Paint or draw a firework picture. You could use crayons, pens, paint or glitter and glue.	You were born in the Chinese year of the Draw a picture of this animal and write its name.	Make a model dragon - you could use cardboard tubes and boxes, playdough, construction toys or natural materials like leaves and pebbles. Maybe you could draw a picture or take a photo of your dragon model!
Thinking Time	RE Listen to this bible story Jesus heals a paralysed man Luke 5: 17-26	Story Time Share your favourite story with a grown up.	PSHE It's time to celebrate! I want you to think about all the things you have	PSHE Make and decorate a medal or trophy to celebrate your achievements.



Week Beginning: 8.2.21 Class: R Teacher: Miss Riley



<u>Jesus Heals a Paralyzed</u> <u>Man - Bible For Kids -</u> <u>YouTube</u>

What happened in the story?
What miracle took place?

Jesus did amazing things (Miracle). Christians believe that Jesus healed some people and cares for those who are poorly.



been achieving at home and since starting school.

E.g. You can now write your own name, count to 20, ride a bike, balance on one leg, read words





Exercise

Get yourself moving and try to complete a Joe Wicks or Go Noodle workout once a day.



https://family.gonoodle.com/

https://www.youtube.com/watch?v=d3LPrhI0v-w

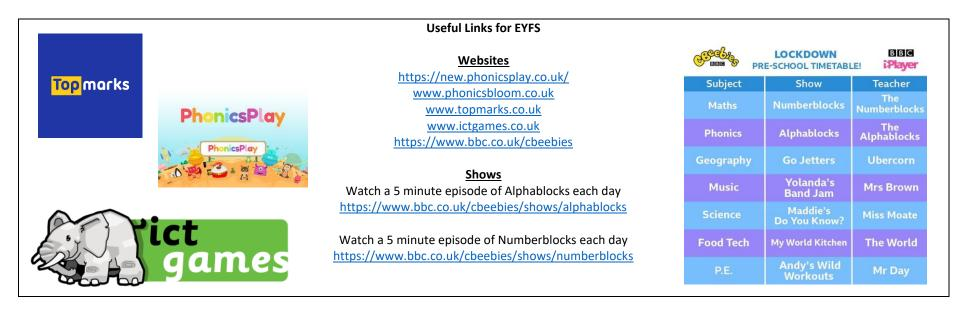
Chill out and relax by trying one of these children's yoga videos.

https://www.youtube.com/user/CosmicKidsYoga





Week Beginning: 8.2.21 Class: R Teacher: Miss Riley



Please email me daily to let me know how you are getting on with the activities I have set you, if you could send me photographs of what you have been doing that would be great - I love to see your learning!

sam.riley@stmarysprimary.net